





**SERIES FL800** 



**SERIES FL200** 

# HEAT ACTUATED THERMAL TRIP VALVES

Cashco's heat actuated thermal trip valves are designed to automatically actuate the valve plug from a fully open to a fully closed position whenever the externally located fusible link is directly exposed to ambient temperature levels in excess of the link's melting point.

## **FEATURES**

- FM Approved.
- Meets many OSHA specified applications.
- Two models to choose from.
- · Four actuation temperature links.
- Sizes 1/4" thru 2".
- · Positive shutoff.
- · NPT or flanged end connections.
- SST body material.
- SST trim standard.
- Two downstream fluid operational venting conditions available following actuation.

#### **APPLICATIONS**

Thermal trip valves are utilized where piping is carrying flammable fluids that could add fuel in event of a fire, or release toxic fumes that might be injurious to personnel or firefighters. (See Schematic No. 1.)

Thermal trip valves are used as a failsafe pilot valve to cause a spring-to-close, diaphragm actuated, main valve to close when the thermal trip valve is actuated by excessive heat. (See Schematic No. 2.)

Fuel or chemical storage tanks and wall penetration at fire barriers or interior-exterior walls are the most common applications.

#### **GENERAL SPECIFICATIONS**

#### **SERIES FL200**

**Available Sizes:** 1/4", 1/2", 3/4" & 1"

Pressure Rating: 130 psig W.O.G.

Available End NPT

**Connections:** 

Materials SST Body with SST Trim

Type V Only

Available:

Downstream Vent Mode after

Vent Mode after Actuation:

Gasket Material: Flexicarb NR

SERIES FL800

**Available Sizes:** 1/4", 1/2", 3/4", 1", 1-1/2" & 2"

Operating
Pressure Temperature
Rating:

End Connection	Inlet psig	Temperature °F
NPT or 300# RF	300	-20 to +360
150# RF	275	-20 to +100
	235	200
	215	300
	205	360

Materials 316SST Body with SST Trim

Available: Flange ASTM A182 per ASME B16.5

Downstream

Vent Mode after Actuation:

Actuation.

Type S or Type V

Gasket Material: Flexicarb NR and Graphite

#### **TECHNICAL SPECIFICATIONS**

Fusible Link Standard: 212°F.

**Temperature Trip:** Optional: 165°, 280° and 360° F.

#### Flow Coefficient -Cv:

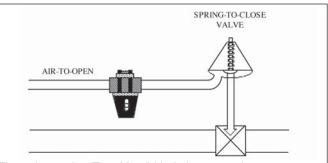
Flow Coefficient — Cv						
Carias	Body Sizes					
Series	1/4"	1/2"	3/4"	1"	1-1/2"	2"
FL200	1.5	4.9	12.0	12.7	NA	NA
FL800	1.6	4.0	6.3	10.0	22.0	34.0
NA – Not Available						

**Vent Types:** 

Type S (Standard): An actuated valve will not allow venting of downstream to atmosphere. MAY BE USED WITH TOXIC OR COMBUSTIBLE LIQUIDS OR GASES WHERE BODY AND TRIM MATERIALS ARE SUITABLE TO CORROSIVE FLUIDS.

Vent Types (Cont.):

Type V (Vent): An actuated valve will vent downstream to atmosphere at the location of the thermal trip valve. USE ONLY IN NON-TOXIC, OR NON-COMBUSTIBLE, NON-CORROSIVE GASEOUS FLUIDS.

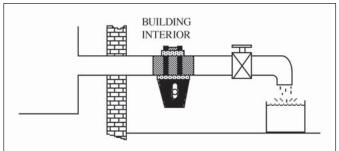


Thermal trip valve (Type V) will block the air supply to a spring-toclose valve actuator and vent the air in the actuator when temperature increases beyond trip temperature of the fusible link.

#### Schematic No. 2

# Applicable OSHA Regulations:

(Page 22175, Federal Register, Vol. 37, No. 202 dated 10/18/72) "Flammable or combustible tanks located inside of buildings...shall be provided with an automatic-closing heat-actuated valve on each withdrawal connection below the liquid level... to prevent continued flow in the event of fire in the vicinity of the tank."



Thermal trip valve (Type S) will close the supply line to a Class I liquid dispensing unit without leaking externally when temperature increases beyond trip temperature of the fusible link.

Schematic No. 1

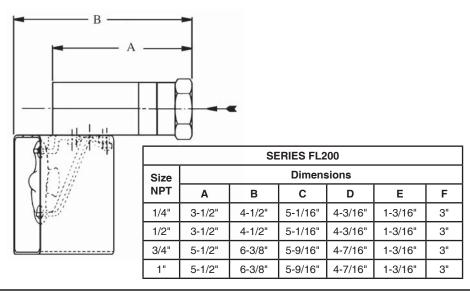
2 FL-TB

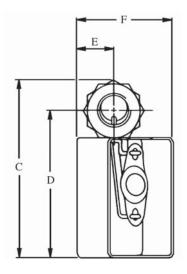
# **OPTION SPECIFICATION**

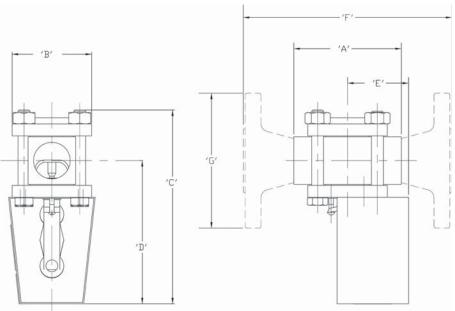
SPECIAL CLEANING. Cleaning per Cashco Spec #S-1542. Option-56:

For nonoxygen industrial gas service.

### **DIIMENSIONS**







	SERIES FL800								
Size	Size Dimensions								
NPT	Α	В	С	D	E	F-150#	F-300#	G-150#	G-300#
1/4"	3-3/8"	2-1/2"	6-1/16"	4-9/16"	1-13/16"	-	-	-	-
1/2"	3-3/8"	2-1/2"	6-1/16"	4-9/16"	1-13/16"	5-11/16"	6-1/16"	3-1/2"	3-3/4"
3/4"	3-3/8"	2-1/2"	6-1/16"	4-9/16"	1-13/16"	6-7/16"	6-13/16"	3-7/8"	4-5/8"
1"	3-3/8"	2-1/2"	6-1/16"	4-9/16"	1-13/16"	6-9/16"	7-1/16"	4-1/4"	4-7/8"
1-1/2"	5"	4"	7-9/16"	5-5/16"	1-13/16"	8-1/4"	8-3/4"	5"	6-1/8"
2"	5-3/4"	4"	7-9/16"	5-5/16"	1-13/16"	9-1/4"	9-3/4"	6"	6-1/2"

The contents of this publication are presented for informational purposes only, and while every effort has been made to ensure their accuracy, they are not to be construed as warranties or guarantees, express or implied, regarding the products or services described herein or their use or applicability. We reserve the right to modify or improve the designs or specifications of such product at any time without notice.

Cashco, Inc. does not assume responsibility for the selection, use or maintenance of any product. Responsibility for proper selection, use and maintenance of any Cashco, Inc. product remains solely with the purchaser.

FL-TB 3

# PRODUCT CODER 04/20/16



























POSITION 3 - SIZE/SERIES				
Body Size	Series "200"	Series "800"		
	CODE	CODE		
1/4"	1	J		
1/2"	2	K		
3/4"	3	L		
1"	4	M		
1 1/2"	_	N		
2"	_	Р		

POSITIO	POSITION 5 - BODY MATERIAL & ACTION				
		Trip Action			
Series	Body Material	Type "S"	Type "V"		
		CODE	CODE		
"200"	SST	-	1		
"800" *	SST	С	4		
* Type "S" is standard.					

POSITION 6 - LINK TEMPERATURE			
Fusible Link Actuation Temperature	CODE		
STD - 212°F	1		
165°F	2		
280°F	3		
360°F	4		

POSITION 10 - END CONNECTIONS				
End Conn.	Applicable Sizes	Series		
		"200"	"800"	
		CODE	CODE	
NPT	1/4" - 1"	1	4	
NPI	1 1/2" - 2"	_	5	
150# RF	1/2" - 2"	-	6	
300# RF	1/2" - 2"	_	7	

POSITION 11 - OPTIONS			
Description	Option	CODE	
None	-	0	
Special Cleaning: Per Cashco Spec #S-1542. For nonoxygen industrial gas service.	-56	N	