

TI-P078-08 CH Issue 6

Description

The KA and KC range of two-port valves are used in conjunction with Spirax Sarco SA control systems to provide a self-acting temperature control unit.

Alternatively, they can be used as electrically actuated temperature control valves by fitting an EL7200 Series electric actuator with a suitable temperature transmitter and controller.

Available types

KA61	Normally open with screwed connections.
KA63	Normally open with flanged connections.
KC63	Normally open with stainless steel pressure balancing bellows with flanged connections.

Standards

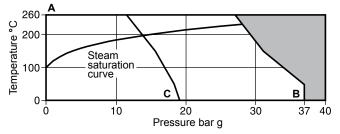
These products fully comply with the requirements of the European Pressure Equipment Directive 97/23/EC and carry the **(** ϵ mark when so required.

Certification

As standard these products are available with a manufacturers' Typical Test Report. Additionally, at extra cost, certification to EN 10204 3.1 can be supplied.

Note: All certification/inspection requirements must be stated at the time of order placement.

Pressure / temperature limits



The product **must not** be used in this region.

A - B Screwed, flanged EN 1092 PN40 and ASME 300.

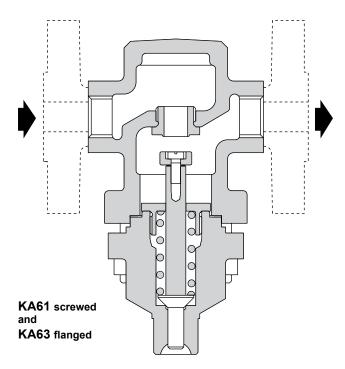
A-C Flanged ASME 150.

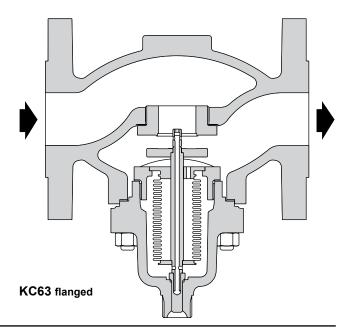
Body design conditions PN40							
Maximum des	sign pre	ssure			37	7 bar g	@ 50°C
Maximum des	sign		A - B		260°	C @ 27	.7 bar g
temperature		A - C		260°	C @ 11	.5 bar g	
Minimum desi	Minimum design temperature -10°C						
Maximum ope		A - B		260°C @ 27.7 bar g			
temperature			A - C		260°C @ 11.5 bar g		
Minimum operating temperature 0°							
Note: For lo	wer op	erating	tempe	ratures	consult	Spira	k Sarco
Maximum	Size	DN15	DN20	DN25	DN32	DN40	DN50
differential	KA61	17.0	10.0	4.5	-	-	-
pressure	KA63	17.0	10.0	4.5	3.0	2.0	1.5
bar	KC63	-	-	-	16.0	16.0	13.8
Designed for a maximum cold hydraulic test pressure of 60 bar g							

Sizes and pipe connections

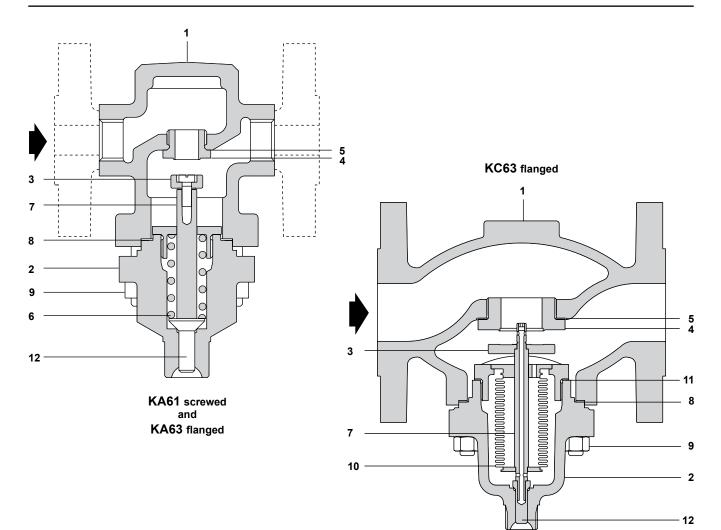
KA61 Screwed ½", ¾" and 1" BSP or NPT.
KA63 Flanged DN15, DN20, DN25, DN32, DN40 and DN50.
KC63 Flanged DN32, DN40 and DN50.
Flanged EN 1092 PN40 and ASME 300.

The following flange is also available on request: ASME 150.





First for Steam Solutions



Materials

No.	Part		Material		
1	Body		Stainless steel		DIN 17445 G-X5 Ni Mo Nb 19-11-2 (WS14581)
2	Bonnet		Stainless steel		DIN 17440 X5 Cr Ni Mo 17-12-2 (WS14401)
3	Head		Stainless steel		BS 970 431 S29 ASTM A276 431
		DN15 to DN25	Stainless steel		BS 970 431 S29 ASTM A276 431
4	Seat	DN32 to DN40	Stainless steel		BS 3146 ANC2
		DN50	Stainless steel		BS 970 431 S29 ASTM A276 431
5	Valve seat gasket		Reinforced exfolia	ted graphite	
6	Return spring		Stainless steel		BS 2056 302 S26
7	Pushrod		Stainless steel		Z15 CN 16 02 (BS 970 431 S29)
8	Bonnet gasket		Reinforced exfolia	ted graphite	
9	Bonnet nuts		Stainless steel		DIN ISO 3506 A2-80
5	Bonnet studs		Stainless steel DN15 - DN20 DN25 - DN40 DN50	M10 x 30 M10 x 35 M12 x 35	DIN ISO 3506 A2-80
10	Bellows assembly		Stainless steel		AISI 316L
11	Bellows gasket		Reinforced exfolia	ted graphite	
12	Plunger		Stainless steel		BS 970 431S29 ASTM A276 431

K_V values

Size	DN15	DN20	DN25	DN32	DN40	DN50
KA61 and KA63	2.90	4.64	9.80	16.48	23.70	34.00
KC63	-	-	-	16.48	16.48	34.00

For conversion: $C_V (UK) = K_V \times 0.963$ $C_V (US) = K_V \times 1.156$

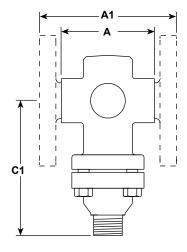
Capacities

For saturated steam sizing capacities see TI-GCM-08. For water valve sizing capacities see TI-GCM-09.

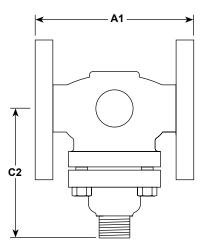
Dimensions/weights (approximate) in mm and kg

	Α	A1		C1	C2	Weight		
Size	KA61	PN40 KA63/KC63	ASME 300 KA63/KC63	KA61/KA63	KC63	KA61	KA63	KC63
DN15	90	133	130	120	-	1.6	4.6	-
DN20	104	154	150	120	-	1.9	6.6	-
DN25	138	161	162	129	-	3.5	8.3	-
DN32	-	182	184	132	152	-	9.0	9.1
DN40	-	200	205	132	152	-	11.3	10.1
DN50	-	234	235	133	187	-	14.9	15.0

KA61 and KA63



KC63



Safety information, installation and maintenance For full details see the Installation and Maintenance Instructions (IM-S21-01) supplied with the product.

Installation note:

The valve should be fitted in a horizontal line with the actuator vertically below the pipeline.

How to order

Example: 1 off Spirax Sarco DN20 KA63 stainless steel control valve having flanged connections to EN 1092 PN40.

Spare parts The spare parts available are shown in heavy outline. Parts drawn in broken line are not supplied as spares.

Availa	ble spares	
KA61 and	Valve seat assembly	A, D, E, L
	Set of all gaskets	E, L
KA63	Set of bonnet studs and nuts (set of 4)	S
	Valve seat assembly (excluding bellows and stem assembly)	A, B, C, D, E, L, U, G
KC63	Bellows and stem assembly	G, L, N, H
	Set of all gaskets	B, C, E, L, U, G
	Set of bonnet studs and nuts (set of 4)	S

How to order spares

Always order spares by using the description given in the column headed 'Available spares' and state the size and type of valve. **Example:** 1 - Valve seat assembly for a Spirax Sarco DN20 KC63 stainless steel self-acting control valve.

